## **REVIEW OF PHASE C**















## phase D Collaborative Design, Transformation and Testing

D.1 - Ancient monasteries as possible prototype

Lecturer: Luigi Bartolomei, Francesco

## Lipparini

D.2 - prototype as community engagement build your prototype

Lecturer: Anna Szilágyi-Nagy

D.3 - sharing / testing prototypes session it is your turn to lecture us!

















## **AGENDA D.1**

→ Review of phase C - 10 minutes

Theory - 50 minutes

Reflection - 20 minutes

Assignment - 10 minutes





















# A few example of prototypes. theoretical references and practical cases

A tale by Luigi Bartolomei









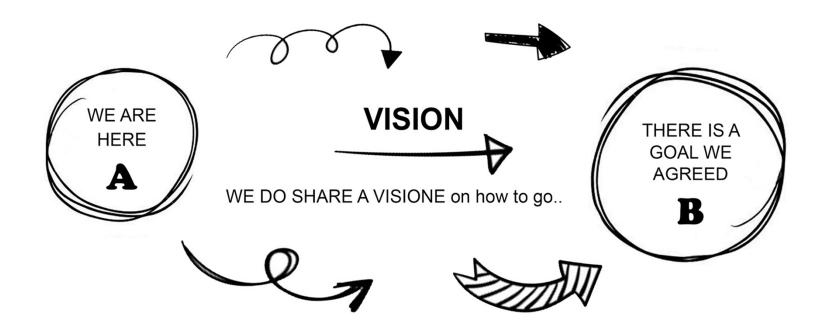








## PARTICIPATORY DESIGN IS LIKE A TRIP









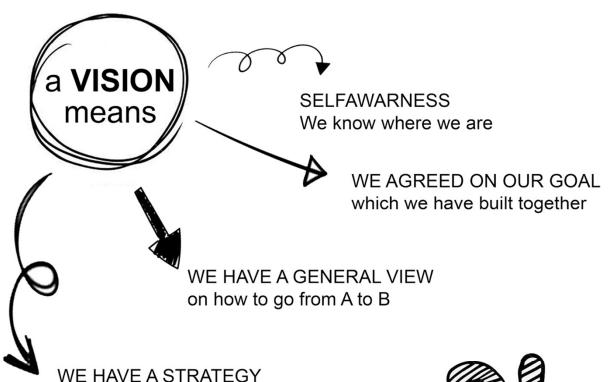












We all know we are in Bologna and we agreed to go to Florence but how to choose among many different ways?

How to transform a **VISION** into a PLAN? How to design?









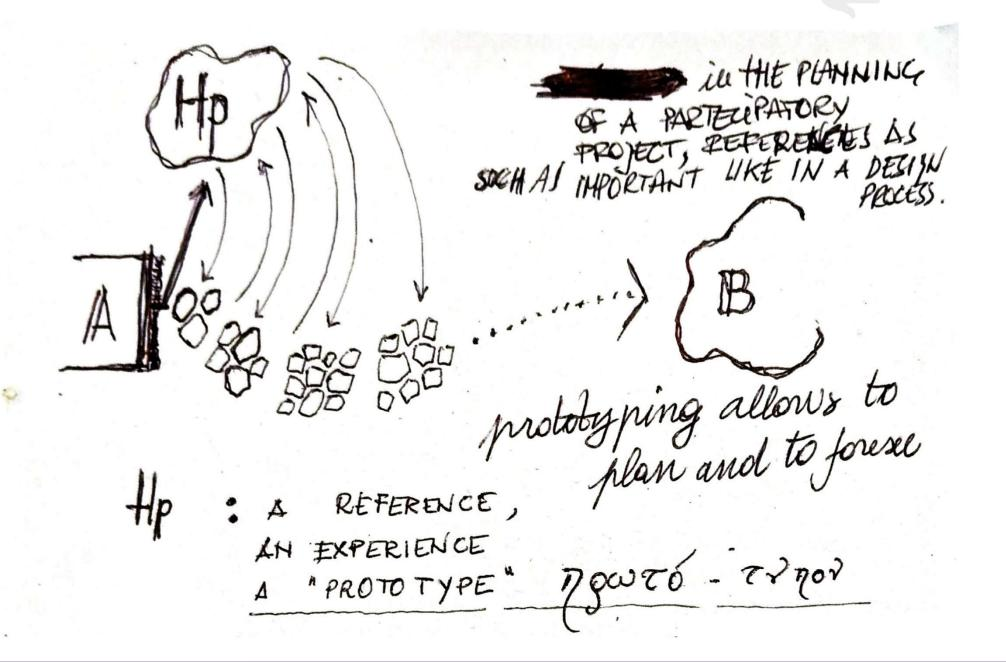








but not a plan




















## "Dieci anni di Architettura Sacra in Italia"


#### 23-25 Settembre 1955

Convegno e mostra presso il complesso monumentale di San Giacomo Maggiore, portico Bentivogliesco e piazza Rossini, Bologna




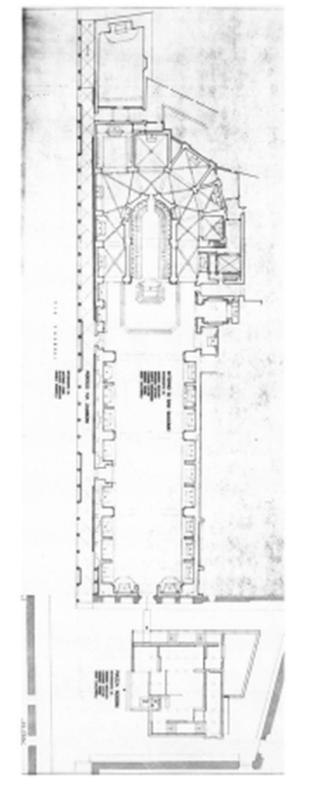





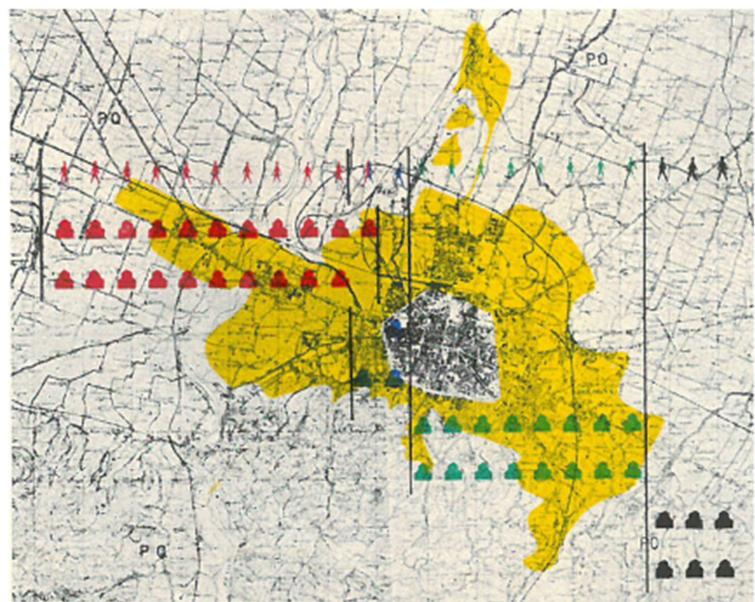


mostra nazionale









- 19. Chiese esistenti. Eglises existantes. Existing churches. Existierende Kirchen.
- Chiese in costruzione (1º fase).
  Eglises en train d'être bâties (1ère phase).
  Churches under construction (first phase).
  Kirchen im Bau (Erste Phase).
- Chiese provvisorie.
  Eglises provisoires.
  Temporary churches.
  Provisorische Kirchen.
- Chiese da costruire (2º fase).
  Eglises à bâtir (2ème phase).
  Churches still to be built (second phase).
  Zu erbauende Kirchen (Zweite Phase).
- Comunità parrocchiali di 10.000 abitanti.

  Communautés paroissiales de 10.000 habitants.


  Parish communities for 10,000 inhabitants.

  Pfarrgemeinden mit 10.000 Einwohnern.


Il tema sacro nell'architettura minore del mediterraneo



Copertina del n. 1, 1957, volume monografico dedicato al Saggio di Luigi Figini « Il tema del Sacro nell'architettura minore del Mediterraneo »



« Chiesa e quartiere », 1-2, 1956. Primo fascicolo fuori serie con grafica impaginazione e redazione di Giorgio Trebbi



Giorgio Trebbi 1926–2002

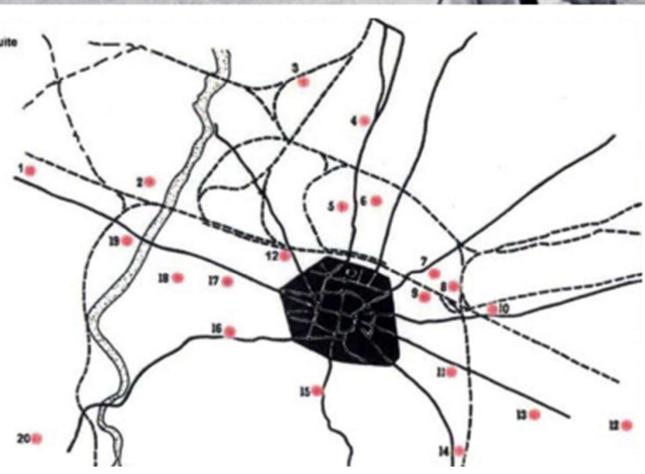



Glauco (1930 – 2016) e Giuliano Gresleri (1938 – 2020), 1957 da in\_Bo. Ricerche e progetti per il territorio, la città e l'architettura, vol. 10, n. 14



#### CAMPAGNA NUOVE CHIESE terreni acquistati nel 1955 e chiese costruite

- 1.Cuore Immacelato di Maria PAR Borgo Panigale G.VACCARO, P.L. NERVI 196462
- 2 N.S. della Pace Via Auroporto P.BOLOGNESI, S.PROSPERNO
- 3 N. S. di Fatima Via del Rasario non realizzate
- 4 S Guespe Leverstore Via Certicella C BASSI G BOSCHETTI 196761
- 6.5 Cristoforo Via L. Speda FFORLAY 1971/73
- 6.Angel Custod Via Ferrance G.CEVENNA. G.COCCOLINI
- 7. S. Vincenza de Pauli Via dell'Artigiana FMCNT1 1961/62
- #.S. Domenico Savio Via Hando
- G.CEVENINA, G.COCCOLINA 1968/62 B.S. Maria di Suffragio Via S. Vincenzi
- I GASPERI CAMPANI, R. BETTAZZI 1966
- 10 S. Rita Via Massaranti
- G.NAZZANTI 11.5 Maria Geretti Via Sigenio
- G. BOZZATO, G. GUENZI, Y WILLERIAN 1962
- 12 S. Maria Regina Mundi Via Inviti-Via Zanardi C. MASETTI 1966/T4
- 13. S. Giovanni Bosco Via Bellaria G. VICCARO 196468
- 14 Madonna del Lavaro Via Ghirardira F SERAFRA, P.PROMONTORIO 1967/62
- 15.55 Francesco S. e Mamolo Via S.Mamolo L. VIGNAL) 1964
- 16 Socra Femiglio Via I Bandiera
- Ra BETTAZZI, Ra BETTAZZI 1966
- 17. S.Giuseppe Cettelenge Via Marzabette M.F.RDGGERO 1967/62
- 18. B. Villemacolata Via della Certosa Gi GRESLERI 1968/61
- 19.5.Pio X Via della Pietra G. TREBBI 1967/82
- 20. S. Gamma Galgari Via Castalorbelle VMARTINUZZI, G. BRIGHETTI 1968-92.

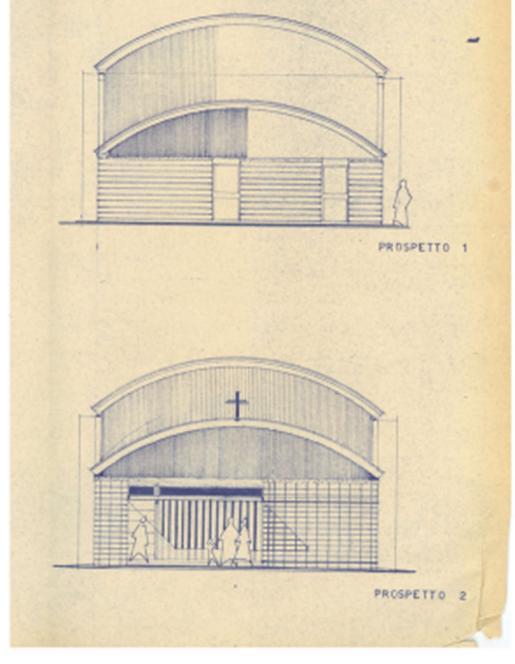













Gl. Gresleri, San Vincenzo de Paoli, Chiesa Provvisoria, 1956 Da Chiesa e Quartiere, 3-4-5, 1956




Gl. Gresleri, San Giuseppe lavoratore, Chiesa Provvisoria 1958 Da Chiesa e Quartiere, 6, 1958




## Chiesa e comunità



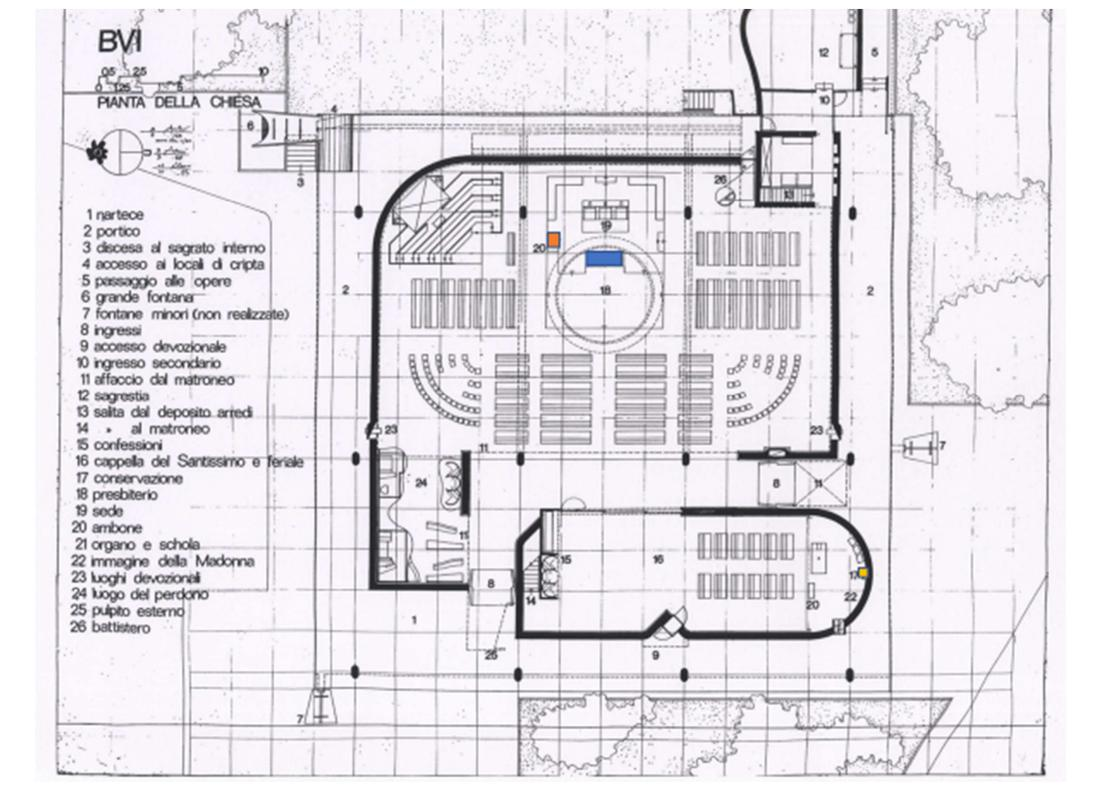
Chiesa e Quartiere, n. 2, Giugno 1957
Nel 1955, con l'annuncio del Congresso
Nazionale sull'Architettura Sacra venne bandito
anche il primo concorso per la Chiesa di San
Vincenzo de Paoli. Il Progetto vincitore fu quello
dell'architetto Filippo Monti.



## Valori perenni ed espressioni nuove




### Chiesa e Quartiere, n3, settembre 1957 In copertina: Chiesa della B. V. Immacolata. Veduta zenitale del plastico aperto. Glauco Gresleri, Umberto Daini, Nevio Parmeggiani architetti





 $G.\ GRESLERI,\ Beata\ Vergine\ Immacolata,\ arredi\ provvisori\ e$   $sperimentali\ dell'impianto\ liturgico.$ 

## Architettura Religione




Chiesa e Quartiere, n 4, dicembre 1957 In copertina: Cuore Immacolato di Maria, pianta della Copertura di PierLuigi Nervi per la chiesa dell'Arch. Vaccaro a Bologna






In alto. Veduta del quartiere INA con l'impianto della nuova chiesa a cantiere in corso, 1955 (da «Chiesa e Quartiere», 20, 1961). In basso. Edificio ultimato verso Il 1965.



# Conclusions



Carta delle circoscrizioni
parrocchiali bolognesi esistenti
all'inizio del piano.
Le bandierine contrassegnano
le prime aree acquistate per le
nuove sedi parrocchiali.
(Sezione tecnica Ufficio Nuove
Chiese per Bologna, 1955)



AS PROTOTYPES OF UN-ELECTIVE COMMUNITIES

AT THE ORIGINS OF MODERN EUROPE




































today there are many unelective communities

we do belong:

ACADEMIE CONDO

COMHUNITY

COMHUNITY

























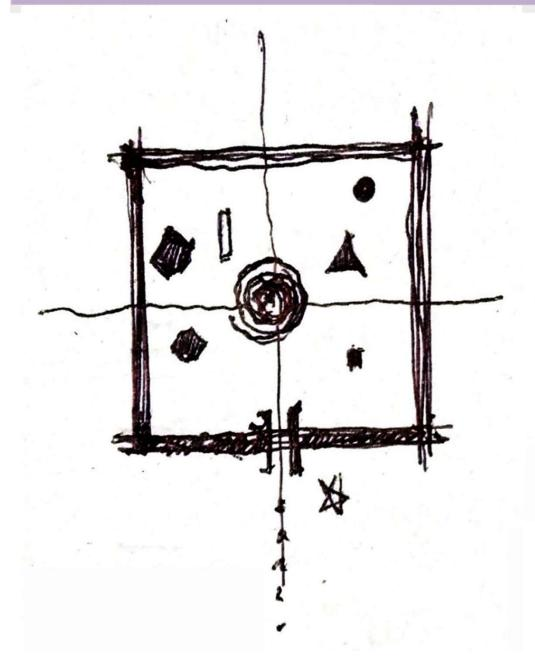












MOHASTERIES have specific/recognizable boundaries.

sometimes is important to define our commenty. It comes a time when you have to define who are your they members where are your boundaries.
























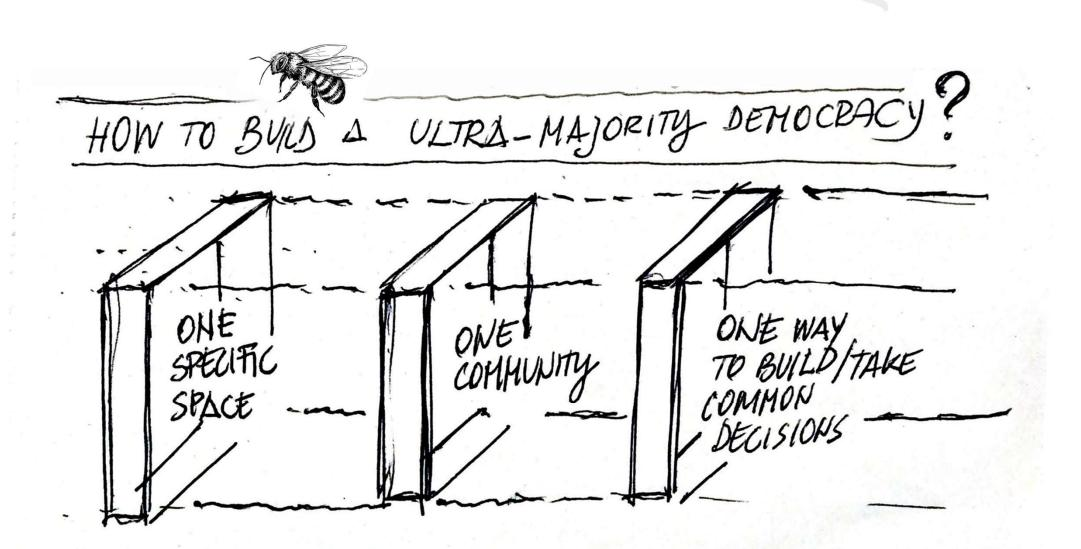


















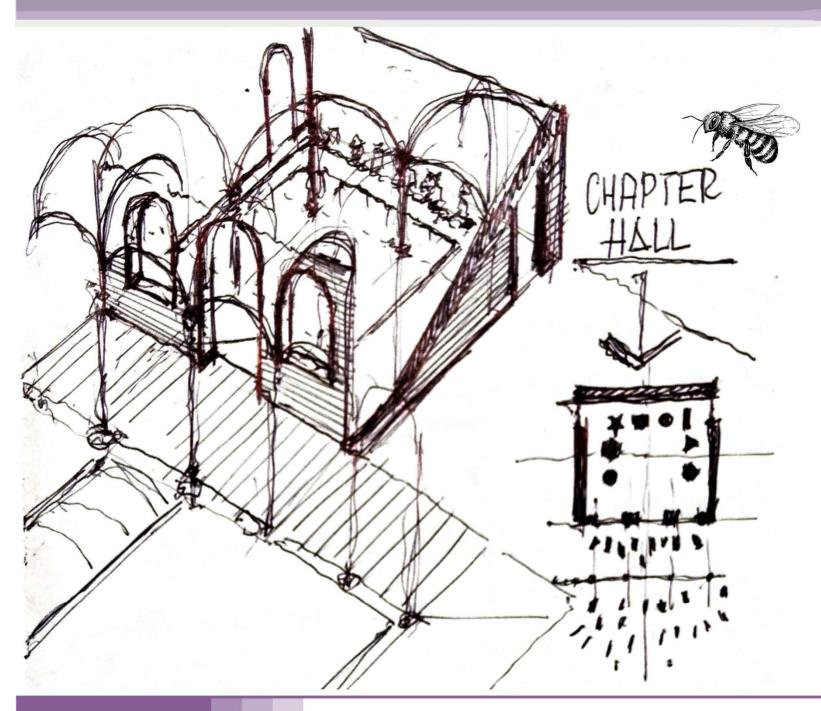


















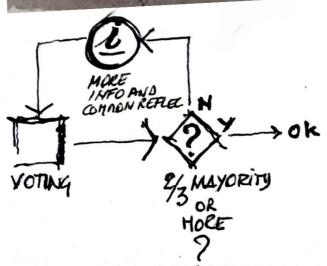


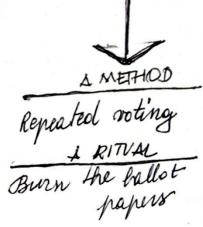




















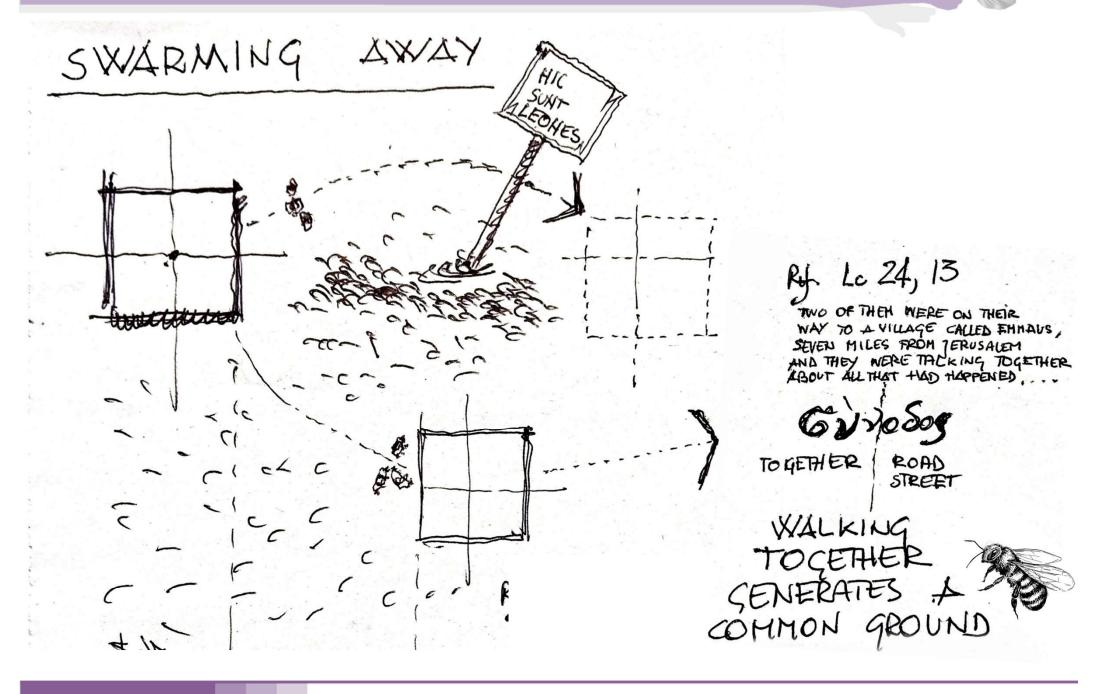


















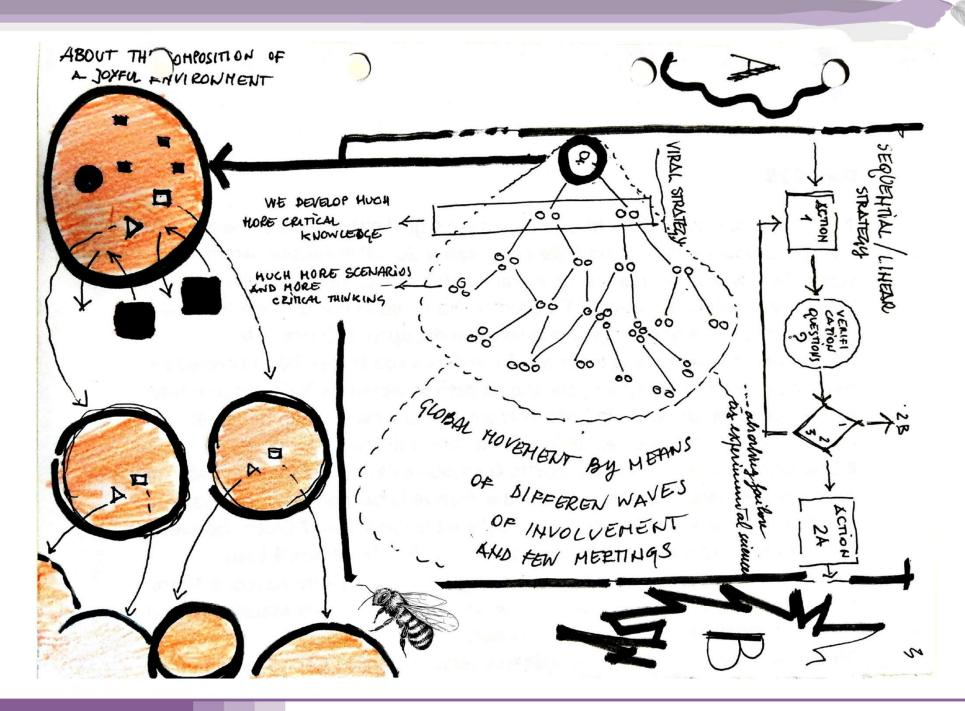




























## **AGENDA D.1**

Review of phase C - 10 minutes

Theory - 50 minutes

Reflection - 20 minutes

Assignment - 10 minutes

And now a short time for questions...

## **Thanks**



















## **AGENDA D.1**

→ Review of phase C - 10 minutes

Theory - 50 minutes

Reflection - 20 minutes

Assignment - 10 minutes

















### Prototyping as engagement - Test your design idea with a prototype!

In D.2 you will learn about prototypes, the "physical manifestation of ideas that allows people to test and explore the technical and social feasibility of an idea". We will also do a mural exercise together in which your team will select one (design) action to test with a community!

You can use this idea to complete your assignment!

#### CHOOSE THE ACTION / DESIGN TO BE TESTED! (10 min)

Review Step 7 in the Nominal Group Technique Practice. Choose what action / design idea you want to test with a prototype!

First, gather your ideas individually on a post it! Then, share your own ideas with the group. Discuss and decide which action or plan you want to test. If necessary, you could also organize a voting session.



#### FORMULATE THE PURPOSE OF THE PRORTYPE! (5 min)

Now that you have selected the action / design to be tested, it is time to formulate the purpose of the prototype! Each team member should complete a post it about what they would like to know about the action / design selected in the previous exercise. Also state who you would like feedback from and where the testing will take place. Agree on a scenario!



#### **DESIGN YOUR PROTOTYPE!** (15 min)

What kind of prorotype will help answer your question? (prototype + interview, prototype + observation, etc.) Think with the group about the material of the prototype, the interaction it has with the target group, and at what event you use your prototype? Visualize your ideas with icons, images found on the web, arrows here! Show the visualization in the plenary!











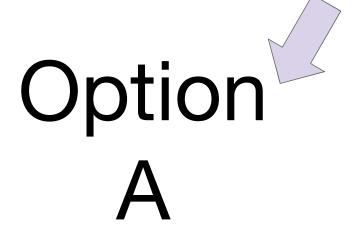






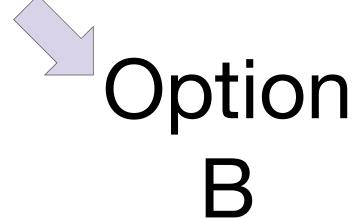
## Prototyping as engagement - Test your design idea with a prototype!

Your task is to create and test a prototype with the target group of your choice at an event of your choice! Gather people's feedback during testing and incorporate it into the design process. You have two options for doing your assignment:



If you had prototype testing with your community, report what it was like!

use **ppt** template for D.3 sharing



If you haven't had prototype testing with your community, get ready for it through a role play!

use **mural** template for D.3 sharing

















## Prototyping as engagement - Test your design idea with a prototype!

## To sum up - How to proceed with this assignment?

Step 1 - during D.2 session you will develop your research question within your group and build the first version of your prototype.

Step 2 - during D.3 introduce your prototype to the others. You have two alternatives to select from:

A) you had the chance to test it with your community. In this case you introduce the results of the testing. Simply follow the instruction of the ppt template. <a href="https://docs.google.com/presentation/d/1MvYL8-sQtNCnYdN-pniMTNmg3JYFr3c0TifM1M3h9Wg/edit#slide=id.gd7b33e2427">https://docs.google.com/presentation/d/1MvYL8-sQtNCnYdN-pniMTNmg3JYFr3c0TifM1M3h9Wg/edit#slide=id.gd7b33e2427</a> 0 0

OR

B) you had no chance to test it with the community. In this case, follow the description in mural and prepare a role playing game in which your audience plays the role of your selected community. Test your idea and collect feedback. <a href="https://app.mural.co/t/kulturaktiv6589/m/kulturaktiv6589/1654601277632/87495">https://app.mural.co/t/kulturaktiv6589/m/kulturaktiv6589/m/kulturaktiv6589/1654601277632/87495</a> 805fd248c27c1378d46e994c5d4e1d0bc74?sender=u4ff30346caf8feb2e24f126

Step 3 - Use the slides or your murel to upload your results to the ledwiki. Enjoy!

















# phase D Collaborative Design, Transformation and Testing

- D.1 Ancient monasteries as possible prototype

  Lecturer: Luigi Bartolomei, Francesco Lipparini
- D.2 prototype as community engagement build your prototype

Lecturer: Anna Szilágyi-Nagy

D.3 - sharing / testing prototypes session it is your turn to lecture us!















