

Online Seminar

Landscape and Democracy

Session 11

Section D: Designing

D.2 Stewarding the landscape: building resilient communities

Wednesday, June 6, 2018

14 00 - 15 30 PM CEST

















Agenda

- Welcome and review
- 2. Deni Ruggeri: Activating Landscape Democracy: strategic design solutions to wicked problems
- 3. Joint reflection and discussion
- 4. Seminar sequence and outlook













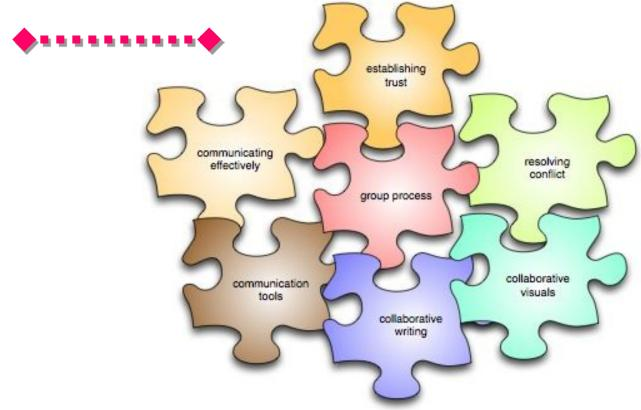




Seminar assignments and working process

Individual work:

Group work:















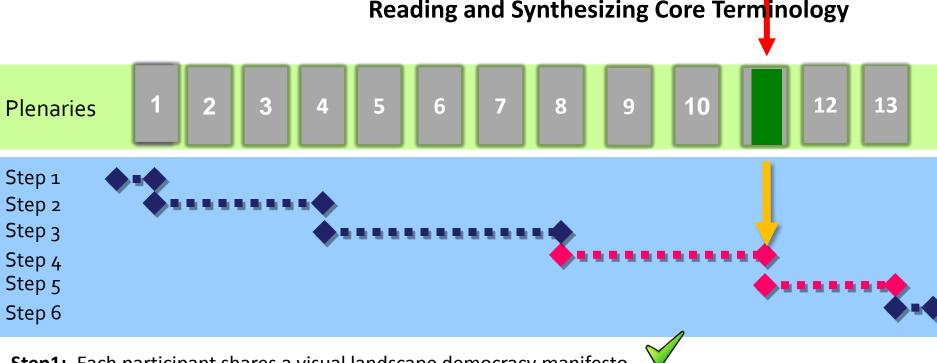




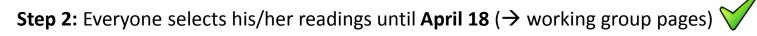
Seminar Process and Assignments

Assignment 1: We are here today

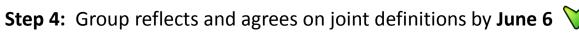
Reading and Synthesizing Core Terminology



Step1: Each participant shares a visual landscape democracy manifesto



Step 3: Everyone selects three relevant concepts derived from the readings until May 9



Step 5: Reflect on your definitons and write a short reflection by June 20


Step 6: Update your manifesto by June 24



Assignment 1:

Reading and Synthesizing Core Terminology

Questions and answers













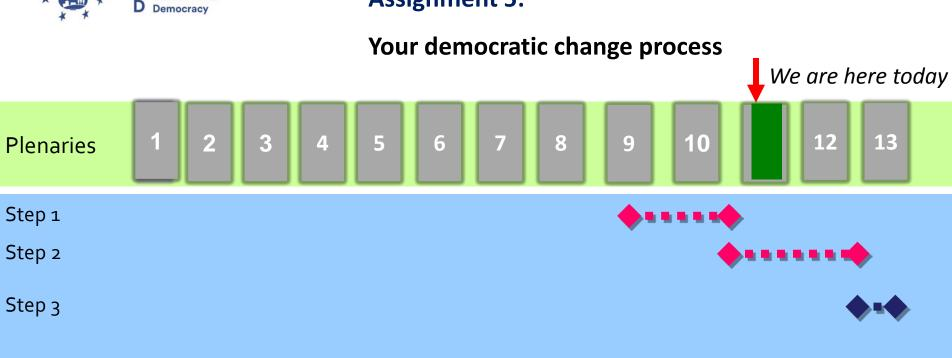






Seminar Process and Assignments

Assignment 5:

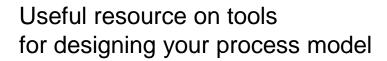



Step1: Decide on one of your groups' challenges to work on further

Step 2: Develop jointly a power map, a set of methods and a change scenario

Step 3: Prepare your presentation until June 20, 12 pm and present your finding at 14 00 pm.







https://ilias.hfwu.de/goto.php?target=file_17896_download&client_id=hfwu















Landscape Education for Democracy Your Democratic Change Process



Working Group: x

Group members:

XXX

XXX

XXX

XXX

etc.















Slides 1 + 2: Review of your challenge

- Present again what was the context of your challenge
- identification of the spatial context and the problematic

Please only use your original material, visuals

Presentation time: max. 2 minutes per slide

















on regular working days traffic occupy the streets, and the spilled over shops & vendors occupy the footpaths.





inhabitants end up living their lives in their demarcated bubbles.

no space for interaction most of the people spending leisure in home

set back boundary wall

a boundary wall as a backdrop, they remain far from being welcoming. children playing in the street

this issue is crucial in restricting the forms of our city from becoming

'enabling forms'

dirty, damp, dark & unhealthy leftover spaces









Giulia Chiussi Giya Elizabeth George Haniyeh Golzardi Mansura Perveen Saeid Saadat

Slide 3: Your power map

- who are the stakeholders, what are their interests, how are they interelated and what is the power structure among them
- Use color codes (for example for strong/weak power, directly/indirectly affected, isolated-connected, etc.)

Please only use your original material, graphical representation

Presentation time: max. 3 minute





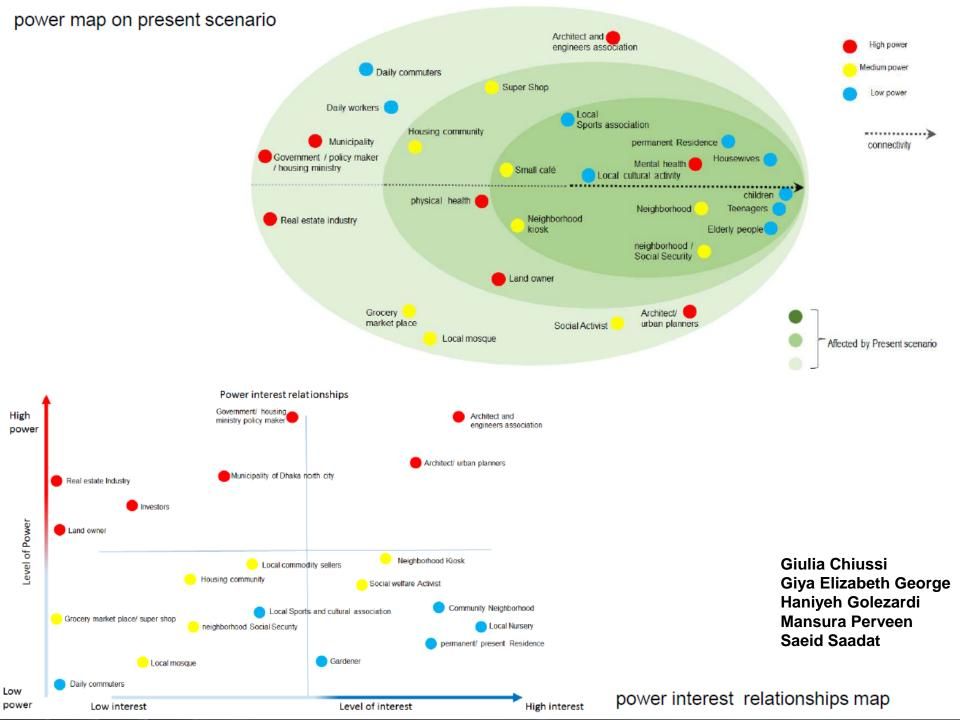


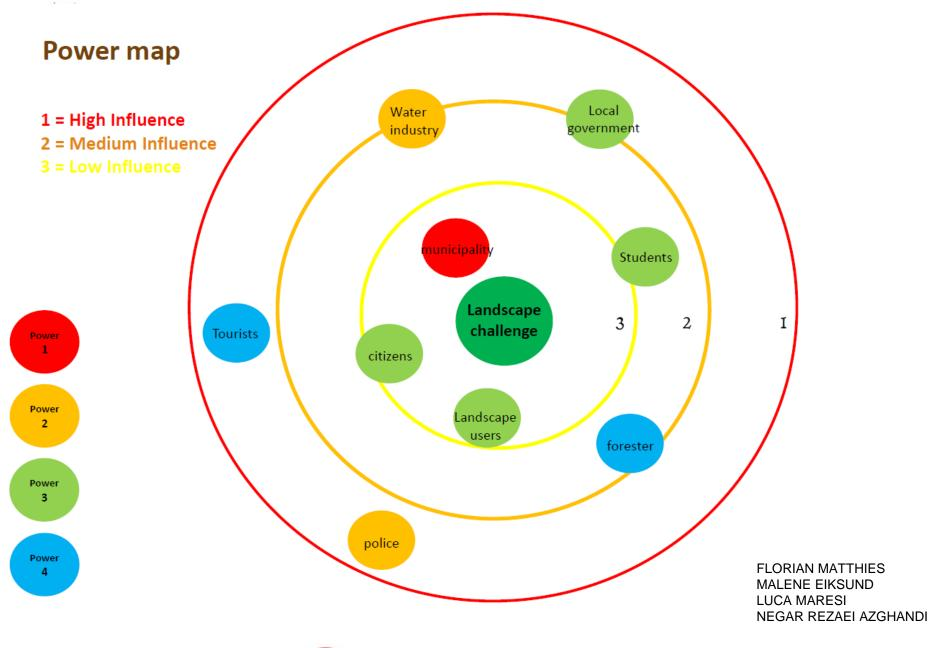


























Slide 4: Your change process

- show a process model
- Name your methods and activities for community engagement and what would be the typology of outcomes (without specifying, as you are assuming a collective-decision making in each step)
- Show how these methods and activities need to be applied in a short, medium and long-term perspective (time line, process model)

Please ouse a graphical representation

Presentation time: max. 3 minutes









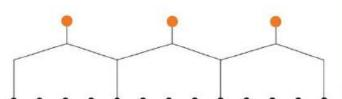






Tora Grøstad Federica Fuligni Ibrahim Al Mardini Mario Matamoros 2016

The program of **CHANGE**



Phase of

INTENSIVE AND DIVERSE INTERRACTION

collection of INDIVIDUAL
EXPERIENCE and clarifying of the
PUBLIC WISHES by facing the
problem

Workshops Interviews Storytelling Mindmapping

SHORT - term

MONTH of change

Phase of

COOPERATIONAL IMPLEMENTATION

Outcome of the first phase, where a selection of EVENTS are made, including all groups of interest

Pupups/ markets Installations/temporal changes Outdoor theater or movie



MEDIUM - term
YEAR of change

Final phase;

ACHIEVEMENT OF A STABLE SQUARE

Successfully have the series of events led to changed **BEHAVIOR** and a **COMMON INTERESTS**

Is the goal fulfilled? Evaluation and observation Following events Keeping the square active Independent engagement

LONG -term

LASTING change

THE PROCESS TO CHANGE

Saeid Saadat/Kjersti Skjelbreid Stuti Sareen, 2016

Listening, mapping

Mapping

Getting a good overview of area. Participation To build of a picture of the nature with local communities and local authorities on needs and resources of a commumapping like physical elements; paths, nodes, nity with the active participation of landmarks, districs and borders But also map- that community. ping of "feelings" intangible qualities: E.g. fear, excitement, memories, orientation, insecurity, confusion, curiosity, exploration, assosiations.









Briefing workshop

introduce people to the project help stablish the key issues get people involved and motivated identify useful talent and experience identify the next steps needed











Electronic map photo survey Ideas competition

A way for people to explore the area and make A good way of stimulating creative comments also visualise the proposals





Activity week

Providing Mobile unit with flexible schedule of allows people to understand and









Defining goals

Community profiling





Action Planning event

People can produce plan of actions with a carful structure.



thinking and generating interest and momentum.





Table scheme display

make an input into development proposal with or without engaging

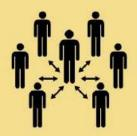




Creating shared objectives

Planning weekend

Generating momentum for change and getting all Design workshops are handsparties involved in producing a plan of action for a on sessions allowing small site neighborhood or a city.



Implemantion

Design workshop

non-professionals to work creatively together developing planning and design ideas.



Documentation and evalation

Review session

A useful way of monitoring progress and maintaining momentum. They group of professionals and can be held weeks, months or even years after an action planning event or other community planning initia-



Prioritising workshops

An important aspect of all decision making and needs to be done as a group activity



Process planning session

Allow people to work to gether to determine the most suitable public participation process for their particulare situation.



Neighborhood planning office

It provides an important local focal point for community planning activity and make it easier they are particulary valuable in gethernes. rundown areas or where there is a lot of building activity.



The exhibition will serve as documentation, but will also lead to feedback from others, and perhaps most importantly: those who have been involved can show off the result of to follow up and sustain their engagement and work, and this initiatives.Ideally every neigh- will lead to a feeling of pride, and a borhood should have one, but stronger sense of community and to-





To motivate stakeholders

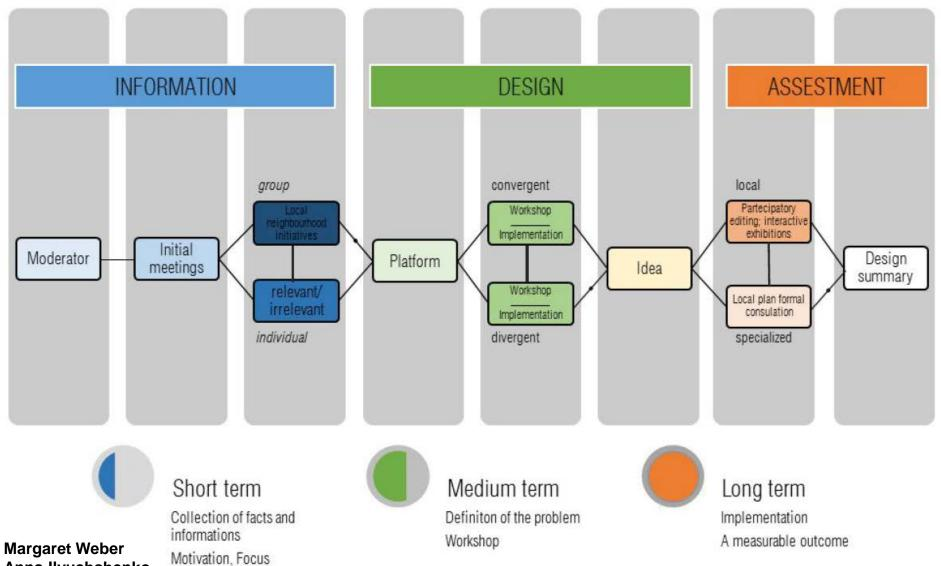
Short term perspective (six months)

The change process

Medium term perspective (six months)

Feedback, Result

Long term perspective (one year)



Anna Ilyuchshenko
Gaia Uguccioni
Paulo Bruno Ziegler de Castro
Yasaman Rahimi

Slide 5: Main findings of assignment 1

- What were your main insights from the theory/terminology exercise?
- Please keep this very brief and focussed
- Graphics and few text

Presentation time: max. 2 minutes







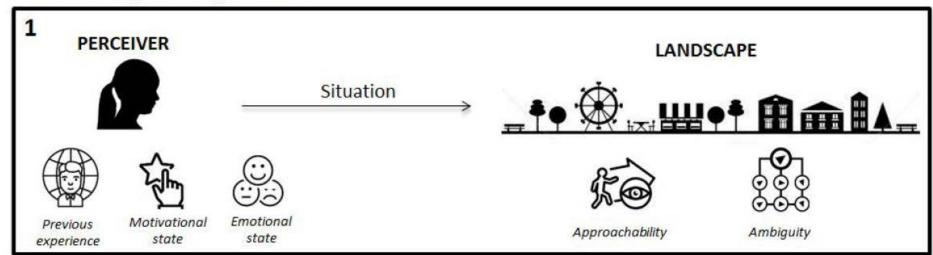


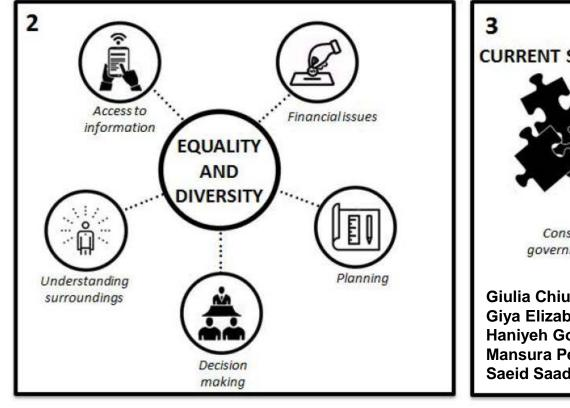


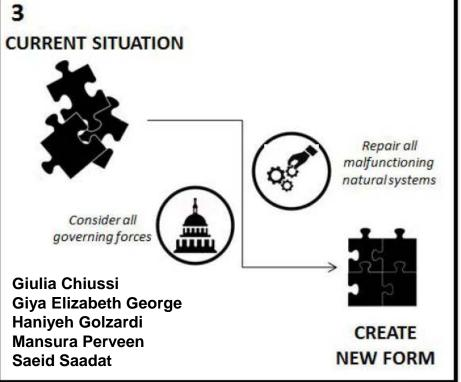




Main findings of assignment 1:







Theory Findings

* *

To reach Just & Best Consensus for Landscape Democracy, one must include:

- Community Involvement
- In-depth understanding of all Area's & Party's Needs
- Conceptual Planning & Decision Making



Margaret Weber Anna Ilyuchshenko Gaia Uguccioni Paulo Bruno Ziegler de Castro Yasaman Rahimi





- Nonparticipation
- Tokenism
- . Citizen Power



Slide 6: Overall reflection and outlook

- Relate your ,change model' to your theory findings
- Which aspects have remained unresolved for you?
- What would be your ,take home' message?

Presentation time: max. 3 minutes

Time frame: 2-3 minutes per slide, 15 minutes per group maximum

+ 10 minutes discussion

Submission directly to your tutors before Monday, May 29, 12 am.







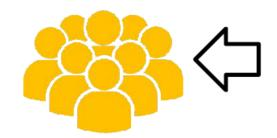








CHANGE MODEL



POWER
DECISION MAKING
PARTICIPATION
RESPONSIBILITY
CREATIVITY
MAKING POLICY




UNRESOLVED ASPECTS

- Transparency of decision making
- Active participation of society
- Cooperation between community and government
- The influence of public opinion on the decisions of the authorities

TAKE HOME MESSAGE

Margaret Weber Anna Ilyuchshenko Gaia Uguccioni Paulo Bruno Ziegler de Castro Yasaman Rahimi







Please type on the slide

On which challenge are you going to work on in your team?	
Group 1	
Group 2	
Group 3	
Group 4	
Group 5	
Group 6	
Group 7	
Group 8	
Group 10	
Group 11	
Group 12	
Group 13	

















Assignment 5:

Your democratic change scenario

Questions and answers













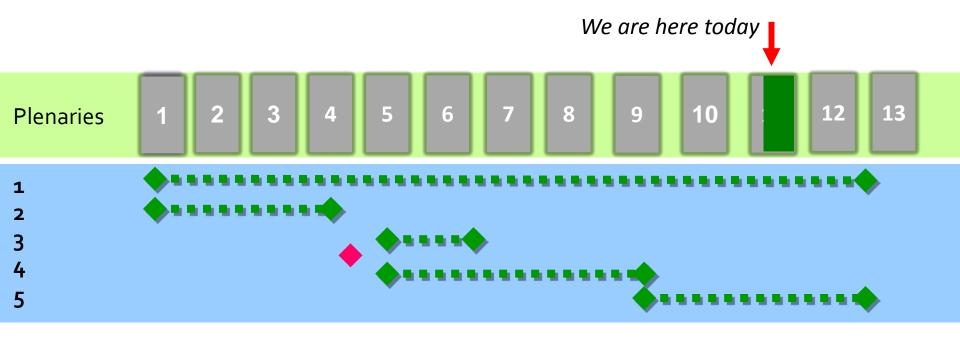






Seminar Process and Assignments

General overview of the seminar assignments



Assignment 1: Reading and synthezising core terminology

Assignment 2: Your landscape symbols



Assignment 3: Role play on landscape democracy 'movers and shakers'



Assignment 4: Your landscape democracy challenge



Assignment 5: Your democratic change process



Next seminar session

Wednesday, June 13, 2018

14 00 – 15 30 Communicating a vision

with Anna Szilágyi-Nagy and Nick Reibel

and: 15 30 – 17 00

Outlook on the ISP in Törökbalint

Additional event: June 12, 2018, 14 pm - Review of the LED Project















