

Anna Borko | Maria-Thiresia Vathi | Eirini Doulfi | Roshanak Gharavi Manjili | Armita Nik Ghorban | Mary Christensen Advisors: Andrea Cavina | Zsofia Foldi | Anastasia Christaki













INSPIRATION Ispirazione















RAVENNA '23

WORKING PROCESS



- 1. Personal experience/interests
- 2. Collecting personal goals
- 3. Forming collective goals/concept
- 4. Prototyping









THE LINKS I'link' di Ravenna



Economy - 、

Landscapes

Cultural Heritage The universe of **RAVENNA**



Daily life

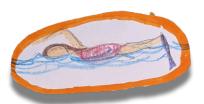
Associations

RAVENNA '23 OLA

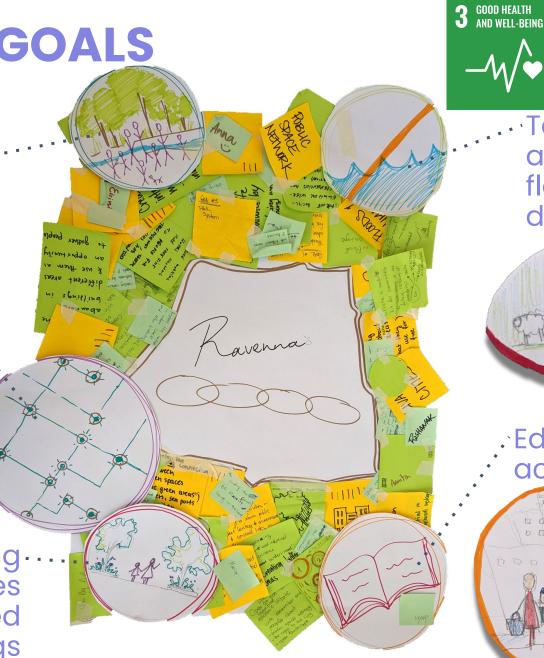
WHAT-GOALS obiettivi

Human • friendly cities

Develop · connections among spaces



Mapping. of public spaces and abandoned buildings



SUSTAINABLE CITIES AND COMMUNITIES

Taking

design

Educational

OLA

activities

0000,

RAVENNA '23

account the

floods during

HOW		
	GENERAL STEPS	PROTOTYPE STEPS
	Find the people/links/places/ build trust	Interactive map/ Creating a connection Map of Ravenna/ Decide the place for intervention
	Data collection/analysis	 Storytelling events Padlet maps 30-minute observation Photovoice method Long term observation
	Participatory design process	Interactive wallCollective design workshopsAll the methods
	Participatory realization + Final consultation + Construction Management/ maintenance	The conceptual masterplanSectionsSketches with urban furniture
5	Dissemination and storytelling	 Comic books about connecting places, people and the landscape
WHO For the prototype		

Responsible: Living Lab made of Associations/ Municipality/ University Stakeholders involved: Locals/Visitors

Chi

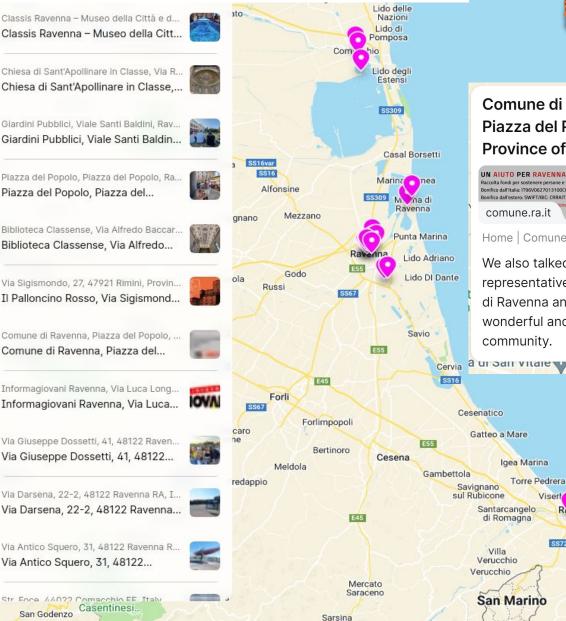
RAVENNA '23

PROTOTYPE STEPS GENERAL STEPS Find the people/links/places Interactive map/ Creating a connection Map of Ravenna/ Decide the place for intervention Find questions/Build trust Example: For what activities do you use public space? 2 Data collection/analysis Storytelling events ٠ Padlet maps 30-minute observation 3 Photovoice method Long term observation Participatory design process Interactive wall Collective design workshops All the methods Participatory realization + Final The conceptual masterplan ٠ 5 consultation + Construction Sections Management/ maintenance Sketches with urban furniture

For the prototype **Responsible:** Associations/Municipality/University Stakeholders involved: Locals/Visitors



Interactive Padlet Map Mappa Interattiva







Comune di Ravenna, Piazza del Popolo, Ravenna, Province of Ravenna **UN AIUTO PER RAVENNA** Raccolta fondi per sostenere persone e frazioni colpite dall'alluvio Bonifico dall'Italia: IT96V0627013100CC0000308106 Bonifico dall'estero: SWIFT/BIC: CRRAIT2RXXX comune.ra.it Home | Comune di Ravenna We also talked with representatives from the Comune

Bonelli

di Ravenna and learned about this wonderful and complex community.

Viser

SS72

R. ini

Coriano

Riccione

Morciano di Romagna Cattolica

San Giovanni

in Marignano



https://padlet.com/mchri st51/ravenna-npzhrg9rhn 0w962a

RAVENNA '23



Connection map Mappa delle connessione

- Different characters coming from different social/economic/ cultural backgrounds.
- Crossing routes.
- They finally meet at the same public space
 Study area: Darsena
 and port area.



Darsena

E

OUR

GENERAL STEPS PROTOTYPE STEPS Find the people/links/places Interactive map/ Creating a connection Map of Ravenna/ Decide the place for intervention Find questions/Build trust Example: For what activities do you use public space? 2 Data collection/analysis Storytelling events ٠ Padlet maps 30-minute observation 3 Photovoice method Long term observation Participatory design process Interactive wall Collective design workshops All the methods Participatory realization + Final The conceptual masterplan ٠ 5 consultation + Construction Sections Management/ maintenance Sketches with urban furniture

For the prototype **Responsible:** Associations/Municipality/University Stakeholders involved: Locals/Visitors



QUESTIONS Strumenti di participazione

Question chosen for our focus area:

What activities you perform in public space of Darsena?





2

RAVENNA '23 OLA

GENERAL STEPS PROTOTYPE STEPS Find the people/links/places Interactive map/ Creating a connection Map of Ravenna/ Decide the place for intervention Find questions/Build trust Example: For what activities do you use public space? 2 Data collection/analysis Storytelling events • Padlet maps 30-minute observation 3 Photovoice method Long term observation Participatory design process Interactive wall Collective design workshops All the methods Participatory realization + Final The conceptual masterplan ٠ 5 consultation + Construction Sections Management/ maintenance Sketches with urban furniture

For the prototype **Responsible:** Associations/Municipality/University Stakeholders involved: Locals/Visitors




Participatory tools Strumenti di participazione











RAVENNA '23

GENERAL STEPS PROTOTYPE STEPS Find the people/links/places Interactive map/ Creating a connection Map of Ravenna/ Decide the place for intervention Find questions/Build trust Example: For what activities do you use public space? 2 Data collection/analysis Storytelling events ٠ Padlet maps 30-minute observation 3 Photovoice method Long term observation Participatory design process Interactive wall Collective design workshops All the methods Participatory realization + Final The conceptual masterplan ٠ 5 consultation + Construction Sections Management/ maintenance Sketches with urban furniture

For the prototype **Responsible:** Associations/Municipality/University Stakeholders involved: Locals/Visitors




Interactive Wall Muro interattivo









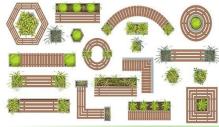












RAVENNA '23



GENERAL STEPS PROTOTYPE STEPS Find the people/links/places Interactive map/ Creating a connection Map of Ravenna/ Decide the place for intervention Find questions/Build trust Example: For what activities do you use public space? 2 Data collection/analysis Storytelling events ٠ Padlet maps 30-minute observation 3 Photovoice method Long term observation Participatory design process Interactive wall Collective design workshops All the methods Participatory realization + Final The conceptual masterplan ٠ 5 consultation + Construction Sections Management/ maintenance Sketches with urban furniture


For the prototype **Responsible:** Associations/Municipality/University Stakeholders involved: Locals/Visitors



OL/

Concept ideas Idee concettuali





RAVENNA '23 OLA

Concept ideas Idee concettuali

Mosaic paths

Lights

5 Water fountain

Line and a sector () () 88 88 88 ST BIT DV 1 11 11 11 110 05 18 -**IN** <u>an</u> 111

Mosaic garden

The Seed: A Future Darsena Il Seme: La Darsena d<u>el Futura</u>







- Furniture 4.
- 5. Mosaic Path
- 6. Public Performance
- 7. Lights





RAVENNA '23

Our storytelling

3 S WINK 225 0000000 6 5 Fish MARKET 4 MAD 0 0 A BOOM 000

RAVENNA '23 OLA

